# THE HEALTH OF ABORIGINAL CHILDREN AND YOUNG PEOPLE

# YAMATJI (GERALDTON) ATSIC REGION



SUMMARY OF FINDINGS FROM VOLUME ONE OF THE WESTERN AUSTRALIAN ABORIGINAL CHILD HEALTH SURVEY This booklet summarises information on the Geraldton ATSIC region from the first volume of the Western Australian Aboriginal Child Health Survey: The Health of Aboriginal Children and Young People.

#### About the survey

The survey was conducted by the Telethon Institute for Child Health Research (The Institute) in conjunction with the Kulunga Research Network. Information was collected on almost 5,300 Aboriginal and Torres Strait Islander children and young people. The survey also collected information on the carers and other relatives living in these homes and went into some of the schools of these children and young people to interview the school teachers and principals.

The survey was carried out to identify the developmental and environmental factors that help Aboriginal and Torres Strait Islander children and young people develop well and survive.

#### Aims of the survey

The aims of the survey were to estimate the prevalence and functional impact of:

- Chronic medical conditions and disabilities
- Mental health and behavioural problems in children and youth
- Adverse health behaviours (eg smoking, alcohol, drug and volatile substance misuse)
- Early school leaving, conduct problems and juvenile offending
- Resiliency and competence in children and young people
- Home-community-school influences on development.

#### What information was collected?

Information was collected from a wide range of issues and included:

- Physical health and disabilities
- Risk behaviours (smoking, alcohol and other drug use)
- Housing
- Family and culture
- Employment and education

#### How was the survey done?

The survey was done in three parts. Over 130 people were trained to collect data and information out in the field. Approximately 60% of these people were Aboriginal. The three components of the WA Aboriginal Child Health Survey were:

- 1. Household Survey information collected on more than 11,000 family members from 2,000 families across WA.
- 2. Youth Survey separate youth survey for 12-17 year olds.
- 3. Schools Survey information collected from some of the schools attended by Aboriginal children who were selected for the survey (including information from teachers and principals).



#### **Analysis**

One of the important aspects of the survey was the ability to link the collected information to several key administrative data sets including the WA Hospitals Database and the Maternal and Child Health Research Database (MCHRDB). The WA Hospitals Database details when and why a person is admitted to a hospital and the MCHRDB has birth records of all children born in WA since 1980.

#### Consultation

All phases of the survey, including its development, design and implementation, were under the direction of the Western Australian Aboriginal Child Health Steering Committee. The Steering Committee comprises of senior Aboriginal officers from a cross section of agencies and settings, and has the on-going responsibility to control and maintain:

- The cultural integrity of the survey methods and processes
- Employment opportunities for Aboriginal people
- Data access issues and communication of the findings to the Aboriginal and general community, and
- Appropriate and respectful relations within the study team, with participants and communities, with stakeholders and funding agencies and with the governments of the day.

#### Why Geraldton ATSIC Region Data?

For reasons of confidentiality of individuals and families the information provided in this profile can only be given at Geraldton ATSIC regional level.

Unless otherwise stated, all data in this publication refers to the Geraldton ATSIC Region.

## **About the Geraldton ATSIC region**

The Geraldton ATSIC Region extends from Exmouth in the north to Leeman in the south with Meekatharra at the most eastern point.

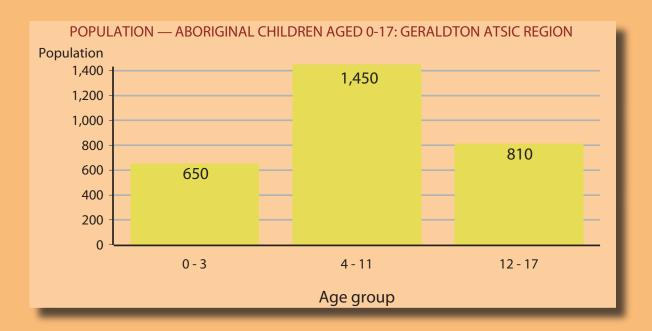
Geraldton, Carnarvon and Meekatharra are major towns in the region. There are several smaller towns in the region. These include Mullewa, Mt Magnet, Shark Bay and Cue. There are two remote communities in the region being Burringurrah and Pia Wadjari and even smaller communities at Barrel Well, Bundundea, Buttah Windee and Mungullah.



# Population

At the end of June 2001 there were about 66,000 Aboriginal people living in Western Australia. This works out to be 3.5% of the total population of WA. Nearly half (45%) of the total number of Aboriginal people in WA was under the age of 18 (representing 6% of the WA general population for 0-17 year olds).

In the Geraldton ATSIC region there were about 2,910 Aboriginal children aged 0-17 years, which means 9.8% of Aboriginal children and young people lived in the Geraldton ATSIC region.



#### Level of Relative Isolation

The method we have used to describe the remoteness and physical isolation of where Aboriginal people live in WA is called the "Level of Relative Isolation", or LORI for short - a new version of ARIA (Accessibility/Remoteness Index of Australia).

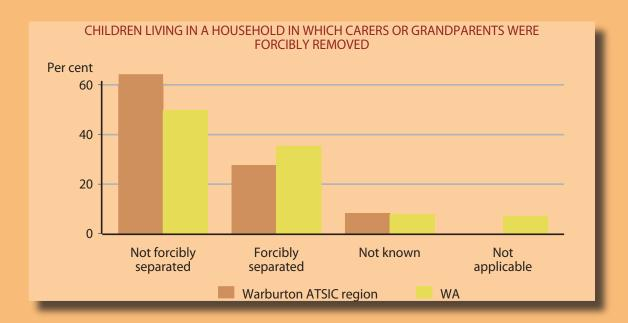
This groups people into five separate categories of isolation within WA:

- None (e.g Perth Metropolitan area)
- Low (e.g Geraldton)
- Moderate (Fitzroy Crossing)
- High (Bayulu)
- Extreme (Iminji)


## Family and culture

**Type of child carers** Around 90% of the main carers for Aboriginal children and young people in the Geraldton ATSIC region were Aboriginal (85% for the whole of WA). 82% of these children were still being looked after by their natural mother in the Geraldton ATSIC region compared with 80% in WA overall.

**Forced removal of carers or grandparents** A total of 27% of children in the Geraldton ATSIC region were living in a home where one or more carers or grandparents were taken away from their family. 9% of carers said that they were forcibly removed from their natural family and 6% of carers were forcibly removed from traditional lands.



**Aboriginal language spoken** In the Geraldton ATSIC region 11% of carers said that they spoke an Aboriginal language and 5% of carers said that their children could also speak an Aboriginal language. This was lower than the WA average where overall 23% of carers can speak an Aboriginal language, and 13% said that their children can speak an Aboriginal language.



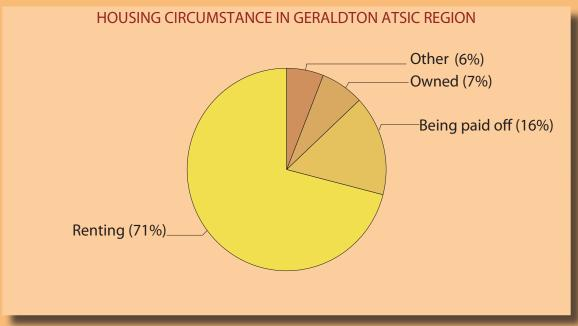


**Cultural activities of carers** Participation in Aboriginal cultural activities in the Geraldton ATSIC region was higher than the average for the whole of WA. For example, 81% of all carers in the Geraldton ATSIC region said that they had attended an Aboriginal funeral compared with 69% for the whole of WA.



# Housing Ownership

In the Geraldton ATSIC region, 7% of families said that they owned their own homes, 16% were paying off their home and 71% were renting. This equalled the number of families renting in WA at 71%. There are a higher number of families paying off their home (16%) while only 7% of families overall own their own home.





#### Children at birth

**Maternal age** In the Geraldton ATSIC region about 27% of Aboriginal children were born to mothers aged 19 years or less. This compares with 28% of Aboriginal children in WA.

**Prematurity** 16% of all Aboriginal children in the Geraldton ATSIC region were premature (less than 37 weeks gestation). This was slightly higher than the number for WA, where 13% of Aboriginal children were also premature.

**Breastfeeding** Just over a third (36%) of children in the Geraldton ATSIC region were breastfed for more than 12 months by their birth mothers, Almost the same as the WA average with 35%. A smaller number (13%) of children were breastfed for less than three months, compared to 27% for WA.

**Drug use during pregnancy** Certain drugs taken during pregnancy can contribute to low birth weights and can effect the growth and development of babies.

In the Geraldton ATSIC region, 41% of mothers smoked tobacco during pregnancy and 23% drank alcohol during pregnancy. In total the mothers of 49% of children had used tobacco during pregnancy in WA.

Smoking during pregnancy reduces the average birthweight of babies by 200 grams and can endanger the health of the baby.

**Mean birth weight** The average birth weight for babies in the Geraldton ATSIC region was 3,200 grams. 12% of babies born in the Geraldton ATSIC region were of low birth weight (less than 2,500 grams), this almost equals the state with 11% of Aboriginal babies in all of WA.





# Physical health

**Recurring infections** There are a large number of children with multiple infections. On average, 15% of Aboriginal children aged 0-17 years in the Geraldton ATSIC region were reported by their carers to have recurring ear infections, 11% were reported to have recurring chest infections, and 8% were reported to have recurring skin infections.

**Asthma prevalence** The prevalence of asthma in the Geraldton ATSIC region was 25% for Aboriginal children aged 0-17 years. Asthma was found to be less likely in the Geraldton ATSIC region (25%) than in the Perth ATSIC region (30%).



Acute Otitis Media

**Ear Health** In the Geraldton ATSIC region, 14% of Aboriginal children suffered from runny ears (also known as Otitis Media). 11% of Aboriginal children suffered from runny ears in the Perth ATSIC region. In WA, 13% of Aboriginal children were reported to suffer recurring ear infections with at least one instance of runny ears.

**Diet** Four indicators of dietary quality were assessed:

- drinking sufficient fresh water
- drinking sufficient fresh milk
- · eating enough vegetables, and
- eating enough fresh fruit

In the Geraldton ATSIC region, 61% of children met at least three of these criteria (compared with 59% in WA overall). The consumption of vegetables in the Geraldton ATSIC region was a concern, with 35% of children in the region meeting this criterion compared with 36% of WA children.

**Teeth problems** In the Geraldton ATSIC region, 28% of Aboriginal children had a tooth filling compared to 27% of Aboriginal children in WA. 8% of children in the Geraldton ATSIC region had to have teeth removed because their teeth were bad compared with 9% of WA children.

## Use of Services

**Doctor** In the Geraldton ATSIC region, 47% of Aboriginal children had seen a Doctor in the last six months, compared to 49% for WA.

**Nurse** 24% of Aboriginal children in the Geraldton ATSIC region had seen a Nurse in the last six months, compared with 25% of Aboriginal children seeing a Nurse within the last six months for WA.

**Aboriginal Health Worker** 9% of Aboriginal children in the Geraldton ATSIC region were less likely to have seen an Aboriginal Health Worker in the last six months, compared to 15% for WA.



**Aboriginal Medical Service** 17% of Aboriginal children in the Geraldton ATSIC region had gone to an Aboriginal Medical Service, compared to 15% for the whole state.

The following tables are a summary of the data presented in this document. It provides an overview of all the statistical information relevant for the Geraldton ATSIC region and Western Australia.

General	Geraldton ATSIC	Western Australia
Ceneral	region	Western Australia
Population of Aboriginal children aged 0-	2,910	29,800
17	_,,	_5,555
0 – 3 years	(650) 22%	(6,910) 23%
4 – 11 years	(1450) 50%	(13,800) 46%
12 – 17 years	`(810) 28%	(9,100) 31%
Type of care arrangements for child	` ´	` ' '
Both original parents	55%	47%
Sole parent	28%	33%
One original parent + new partner	6%	7%
Aunts / Uncles	5%	6%
Grandparents	5%	4%
Other	1%	3%
Children whose primary carer is Aboriginal	90%	85%
Children whose primary carer is birth		
mother of the child	82%	80%
Aboriginal language spoken –		
conversational level		
Carers	11%	23%
Children	5%	13%
Participation in cultural activities in last		
12 months	040/	500/
Aboriginal funerals	81%	69%
Aboriginal ceremonies	11%	22%
Aboriginal festivals or carnivals	35%	49%
Aboriginal organisations	32%	39%
Forced separation and forced relocation of carers		
Forcibly separated from natural family	9%	12%
Forcibly removed from traditional	6%	6%
lands	0 78	0 78
Children affected by forcible removal of		
carer or grandparents		
Children living in household where		
one or more carers or grandparents		
forcibly separated from natural family	27%	35%
Children living in household where		
one or more carers or grandparents		
forcibly removed from traditional	14%	24%
lands		
Housing tenure		
Owned	7%	7%
Being Paid off	16%	16%
Rented	71%	71%
Other	6%	6%



Children at birth	Geraldton ATSIC	<b>Western Australia</b>
	region	
Mean birth weight (grams)	3,200 grams	3,170 grams
Low birth weight babies (<2500	12%	11%
grams)		
Prematurity (births < 37 weeks	16%	13%
gestation)		
Children born to teenage mothers		
Mother under 20 years	27%	28%
Mother under 18 years	12%	13%
Mother under 16 years	3%	3%
Breastfeeding		
- 12 months or more (duration)	36%	35%
- Less than 3 months (duration)	13%	27%
Drug use during pregnancy		
Used tobacco	41%	49%
Smoked cigarettes	41%	46%
Chewed tobacco	0%	3%
Alcohol	23%	23%
Gunjah	7%	9%

Health of children	Geraldton ATSIC	Western Australia
	region	
Asthma	25%	23%
Indicators of poor diet		
Usually drinks water when thirsty	67%	68%
Regularly drinks unsweetened milk	95%	93%
Eats sufficient fresh vegetables	35%	36%
Eats sufficient fresh fruit	70%	70%
Overall diet meets at least 3 of the		
quality indicators	61%	59%
Teeth problems		
Fillings	28%	27%
Teeth removed	8%	9%
Vision problems	8%	8%
Hearing problems	5%	7%
Recurring infections		
Recurring ear infections	15%	18%
Recurring chest infections	11%	12%
Recurring skin infections	8%	8%
Recurring gastrointestinal		
infections	3%	6%
Otitis Media (recurring ear		
infections with at least one	14%	13%
instance of runny ears)		

Use of services	Geraldton ATSIC region	Western Australia
Children using the following health		
services in the last six months:		
Doctor	47%	49%
Dentist	18%	21%
Nurse	24%	25%
Aboriginal Health Worker	9%	15%
Hospital emergency department or		
outpatients clinic	15%	13%
Aboriginal Medical Service	17%	15%




#### **Further Information**

#### How to obtain a copy of the main report

A copy of the report The Health of Aboriginal Children and Young People can be purchased for \$60 (plus postage & handling) from the Telethon Institute for Child Health Research on 08 9489 7777.

A PDF version of the main publication can also be downloaded from our website: www.ichr.uwa.edu.au



#### **Further information**

If you would like further information about the Western Australian Aboriginal Child Health Survey, please call our information line on 08 9489 7777 or email: waachs@ichr.uwa.edu.au









# The Western Australian Aboriginal Child Health Survey was made possible by funding from:

Healthway Lotterywest

Lotterywest

West Australian Department of Education and Training

West Australian Department of Health

West Australian Disability Services Commission

West Australian Department for Community Development

West Australian Drug Strategy

Rio Tinto Aboriginal Foundation

Australian Government Department of Education, Science and Training

Australian Government Department of Health and Ageing

(Coordinated through the Office for Aboriginal and Torres Strait Islander Health)

Australian Government Department of Attorney General

Australian Government Department of Family and Community Services